

## LifeMode Group: Middle Ground

# **Front Porches**



Households: 1,960,300

Average Household Size: 2.57

Median Age: 34.9

Median Household Income: \$43,700

## WHO ARE WE?

Front Porches is a blend of household types, with more young families with children and more single households than average. More than half of householders are renters, and many of the homes are older townhomes or duplexes. Friends and family are central to Front Porches residents and help to influence household buying decisions. Households tend to own just one vehicle, but it is used only when needed.

## **OUR NEIGHBORHOOD**

- Nearly one in five homes is a duplex, triplex, or quad; half are older single-family dwellings.
- Just over half the homes are occupied by renters.
- Older, established neighborhoods; three quarters of all homes were built before 1980.
- Single-parent families or singles living alone make up almost half of the households.

## **SOCIOECONOMIC TRAITS**

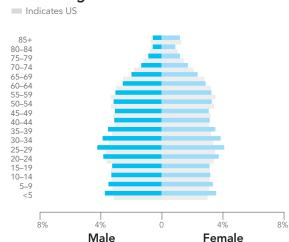
- Composed of a blue-collar workforce with a strong labor force participation rate.
- Price is more important than brand names or style to these consumers.
- With limited incomes, these are not adventurous shoppers.
- They would rather cook a meal at home than dine out.
- They seek adventure and strive to have fun.





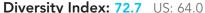
## AGE BY SEX (Esri data)

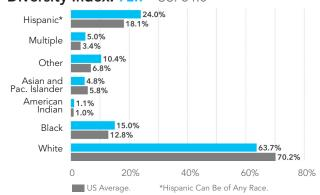
Median Age: 34.9 US: 38.2



## RACE AND ETHNICITY (Esri data)

The Diversity Index summarizes racial and ethnic diversity. The index shows the likelihood that two persons, chosen at random from the same area, belong to different race or ethnic groups. The index ranges from 0 (no diversity) to 100 (complete diversity).






### INCOME AND NET WORTH

Net worth measures total household assets (homes, vehicles, investments, etc.) less any debts, secured (e.g., mortgages) or unsecured (credit cards). Household income and net worth are estimated by Esri.

#### Median Household Income

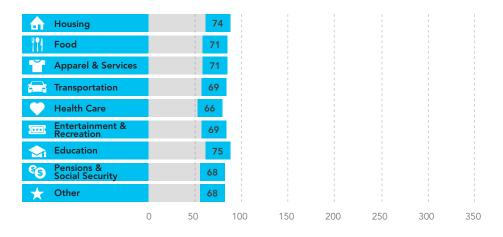


#### Median Net Worth



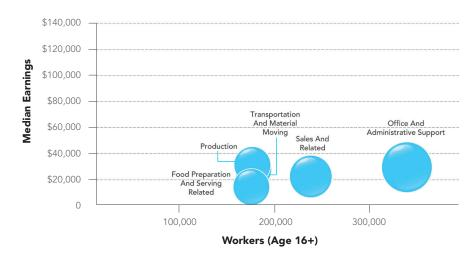
## AVERAGE HOUSEHOLD BUDGET INDEX

The index compares the average amount spent in this market's household budgets for housing, food, apparel, etc., to the average amount spent by all US households. An index of 100 is average. An index of 120 shows that average spending by consumers in this market is 20 percent above the national average. Consumer expenditures are estimated by Esri.



## **OCCUPATION BY EARNINGS**

The five occupations with the highest number of workers in the market are displayed by median earnings. Data from the Census Bureau's American Community Survey.





## MARKET PROFILE (Consumer preferences are estimated from data by MRI-Simmons.)

- Go online for gaming, watching movies, employment searches, and posting pics on social media.
- Prefer cell phones over landlines, and use their mobile devices for entertainment such as streaming movies and music.
- Drink energy and sports drinks.
- Participate in leisure activities including sports, playing board games and video games.
- Watch Comedy Central, Nickelodeon, and PBS Kids Sprout.

## **HOUSING**

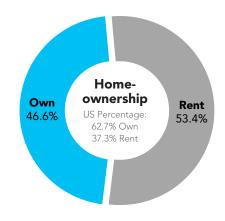
Median home value is displayed for markets that are primarily owner occupied; average rent is shown for renter-occupied markets. Tenure and home value are estimated by Esri. Housing type and average rent are from the Census Bureau's American Community Survey.



**Typical Housing:**Single Family;
Multi-Units

## **Average Rent:** \$913

US Average: \$1,038



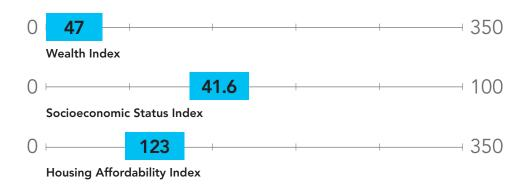
## POPULATION CHARACTERISTICS

Total population, average annual population change since Census 2010, and average density (population per square mile) are displayed for the market relative to the size and change among all Tapestry markets. Data estimated by Esri.



## **ESRI INDEXES**

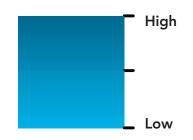
Esri developed three indexes to display average household wealth, socioeconomic status, and housing affordability for the market relative to US standards.





## **SEGMENT DENSITY**

This map illustrates the density and distribution of the *Front Porches* Tapestry Segment by households.







For more information 1-800-447-9778 info@esri.com esri.com



HE CIENCE OF VHERE®

Copyright © 2022 Esri. All rights reserved. Esri, the Esri globe logo, The Science of Where, Tapestry, @esri.com, and esri.com are trademarks, service marks, or registered marks of Esri in the United States, the European Community, or certain other jurisdictions. Other companies and products or services mentioned herein may be trademarks, service marks, or registered marks of their respective mark owners.